



Wrought Iron and Wire Systems

HAND FORGED WROUGHT IRON - Individually crafted, unique styling

- ◆ BESPOKE MADE TO MEASURE SERVICE produced to your specific requirements
- ◆ EXCLUSIVE Hand crafted and Hand Forged by a Master Blacksmith
- ◆ Suitable for up to MEDIUM weight curtains
- ◆ For details of Hand Forged Wrought Iron Curtain Embraces see page G5
- ◆ Can be bent for BAY Windows



12mm diameter SOLID ROUND Iron in Natural finish

Shown here with KNOT end (90 x 33mm) and 30mm BALL end (30mm diameter). *Ring diameter* 26 x 18mm

12mm SQUARE Iron in Natural and Gold gilt finish.

Shown here with JESTER end (156 x 140mm) and FILIGREE CAGE end (180 x 80mm). *Ring diameter* 32 x 24mm

12mm TWISTED SQUARE Iron in Natural and Gold gilt finish.

Shown here with 40mm BALL end (40mm dia.) and FLEUR de LYS end (150 x 140mm). *Ring diameter* 32 x 24mm

16mm SOLID ROUND Iron in Natural finish.

Shown here with BALL & CAGE end (200 x 66mm) and CROOK end (160 x 120mm). *Ring diameter* 32 x 24mm

16mm SQUARE Iron in Natural and Silver gilt finish.

Shown here with HORN end (120 x 130mm) and 50mm BALL end (50mm diameter). *Ring diameter* 36 x 28mm

- ROUND or SQUARE poles available in 12mm, 16mm, 20mm and 25mm diameter
- TWISTED POLE available in 12mm and 16mm diameter

- ◆ Bracket Baseplate dimensions 125 x 26mm
- ◆ Bracket baseplate 3 fixing holes. Woodscrew gauge 8g
- Bracket projection approx. 40mm (from WALL to BACK of pole)
- Supplied COMPLETE with rings (12 per metre unless specified)
- Solid ONE piece ring in the shape of a figure "8". Made from 10g iron
 Additional rings can be supplied. These are "open" near to the eye and slip over pole
- ◆ Maximum pole length 3.60m (12')

WROUGHT IRON - the Rustic look

- ◆ BESPOKE MADE TO MEASURE SERVICE produced to your specific requirements
- ◆ Choice of 3 finishes Black, Black & Silver or Black & Gold

20POLE ROUND IRON 20mm diameter

Stock Unit CUT TO SIZE Stock Length 4 metre

30POLE ROUND IRON 30mm diameter

Stock Unit CUT TO SIZE Stock Length 4 metre

- Can be bent for Bay windows up to 90°
 extra brackets are recommended
- Suitable for up to MEDIUM weight curtains
- Finials shown below

IMPORTANT POINT TO NOTE -CENTRE BRACKET RECOMMENDATIONS

(See page G3 for details)

20mm 30mm 1.85m and over 2.13m and over (6'0") (7'0")

ROUND IRON FINIALS - 20mm and 30mm Iron

- Finials fit OVER pole and are securely retained by metal grub screw
- Create a different feel by using 20mm and 30mm Wrought Iron Finials on UNFINISHED Wooden Poles

20ball Lx W Stock Unit EACH 60 x 50mm

30ball

Stock Unit EACH 73 x 58mm

20cap

Stock Unit EACH fits over pole

30cap

Stock Unit EACH fits over pole

20anchor / 30anchor - ANCHOR

Stock Unit EACH 115 x 70mm

20shell / 30shell - SHELL Stock Unit EACH 130 x 55mm

SWIK UNII EACH 130 X 35HHI

20twist / 30twist - TWIST Stock Unit EACH 130 x 60mm

20loop / 30loop - LOOP

Stock Unit EACH 135 x 65mm

20horn / 30horn - HORN

Stock Unit EACH 120 x 35mm

20staff / 30staff - STAFF (SHEPHERD CROOK)

Stock Unit EACH 145 x 85mm

20arrow / 30arrow - ARROW

Stock Unit EACH 160 x 55mm







WROUGHT IRON - the Rustic look

◆ Choice of 3 finishes – Black, Black & Silver or Black & Gold

ROUND IRON BRACKETS - 20mm and 30mm Iron







ROUND IRON END SUPPORT BRACKETS -

◆ Poles securely retained by metal grub screw

• Bracket projection is from the WALL to the BACK of pole

ROUND IRON RECESS BRACKETS - 20mm and 30mm

20recess / 30recess

Stock Unit EACH

 $\begin{array}{c|cccc} & Base & Woodscrew & No. \ of \\ \hline Diameter & gauge & Fixing \ Holes \\ \hline 20mm & 25mm & 10g & 1 \\ \hline 30mm & 35mm & 10g & 1 \\ \end{array}$

ROUND IRON CENTRE SUPPORT BRACKETS - 20mm and 30mm

20centre / 30centre

Stock Unit EACH

	Projection	ı Base	Woodscrew	No. of
	•	Dimensions	gauge	Fixing Holes
20mm	65mm	30 x 115mm	10g	2
30mm	52mm	30 x 115mm	10g	2

◆ Poles securely retained by metal grub screw

• Bracket projection is from the WALL to the BACK of pole



IRON "C" RINGS & PASS OVER BRACKETS

- Specifically designed for use on Bay Windows where extra supports are needed for one pair of curtains
- Bracket designed to allow ring to "pass over" support without being impeded
- Ring has neat cut away section allowing it to pass smoothly over support
- ◆ Available for use on 20mm and 30mm Round Iron

PASS OVER BRACKET 20supportPO / 30supportPO

Stock Unit EACH

one com Engli							
	Projection	Base	Woodscrew	No of			
	-	Dimensions	Gauge	Fixing Holes			
20 _{mn}	n 65	30 x 115	10g	2			
30mn	n 52	30 x 115	10g	2			

WROUGHT IRON - the Rustic look

◆ Choice of 3 finishes – Black, Black & Silver or Black & Gold

ROUND IRON RINGS

20ring ROUND IRON RING with Forged eye

Stock Unit EACH

DimensionsSuitable for44 x 30mm20mm Iron

30ring ROUND IRON RING with Forged eye

Stock Unit EACH

Dimensions Suitable for 60 x 45mm 30mm Iron



IRON "C" RINGS & PASS OVER BRACKETS

- Specifically designed for use on Bay Windows where extra supports are needed for one pair of curtains
- Bracket designed to allow ring to "pass over" support without being impeded
- Ring has neat cut away section allowing it to pass smoothly over support
- * Available for use on 20mm and 30mm Round Iron

ROUND IRON "C" RINGS with forged eye 20ringC / 30ringC

Stock Unit EACH

 Dimensions
 Suitable for

 20ringC
 40 x 30mm
 20mm Iron

 30ringC
 60 x 45mm
 30mm Iron



IRON HOLDBACK for ROUND IRON RANGE

OMBRA - IRON HOLDBACK

Stock Unit EACH

Projection Head Diameter 90mm 60mm

- Complete with fixing screws and wallplugs
- Elegant, simple shape to complement the 20mm or 30mm Round Iron



HAND FORGED WROUGHT IRON EMBRACES Individually crafted, unique styling

◆ BESPOKE MADE TO MEASURE SERVICE - produced to your specific requirements (Drawing or template required)



FIXED WROUGHT IRON EMBRACE

- Standard Embrace shows 210mm of Wrought Iron rod (excluding end) in front of Drapes
- ◆ Embrace projection 105mm
- Choice of 3 arm styles: Round, Twisted or Hammered

Woodscrew Gauge 10g No. of Fixing Holes 2

- ◆ Choice of 9 ends see page G2 for styles (Twist end will be "blunted")
- Horn End is NOT recommended for use as embrace
- ◆ Choice of 3 finishes

BK Black

BS Black/Silver

BG Black/Gold



HINGED WROUGHT IRON EMBRACE

- ◆ Standard Embrace dimension 306mm long x embrace projection 106mm
- Hinged Embrace available only in Round

Woodscrew Gauge 8g
No. of Fixing Holes 2

- Choice of 9 ends see page G2 for styles (Twist end will be "blunted")
- ◆ Horn End is NOT recommended for use as embrace
- ◆ Choice of 3 finishes

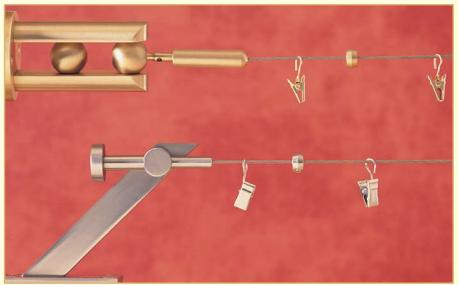
BK Black

BS Black/Silver

BG Black/Gold

WIRE SYSTEMS - sleek, simplistic - for today's modern environment

- ◆ Wire systems are ONLY SUITABLE for Unlined Silks, Voiles, Nets, Sheers and lightweight fabric
- ◆ Centre Brackets ARE recommended
- ◆ Wire systems WILL SAG slightly
- ◆ Wire systems ARE NOT suitable for Medium to Heavy weight fabrics
- ◆ Large choice of other styles/designs available please ask for details



8720 PARALLEL BEAM

Stock Unit SET

Projection 40mm or 80mm

Available in Polished or Satin Brass or

Polished or Satin Nickel

8725 ANGLED BEAM

Stock Unit SET Projection 40mm

Available in Polished or Satin Brass or

Polished or Satin Nickel



72030 HOOK CLIP

Stock Unit PACK 20 Polished Nickel

72034 HOOK CLIP

Stock Unit PACK 20 Polished Brass

72035 HOOK RING

Stock Unit PACK 20

Available in Polished Nickel or Polished Brass

55465 DIAGONAL SIDE WIRE CUTTER

Stock Unit EACH

- With Red Cushion Grip Handles
- Manufactured to DIN 5238B and ISO 5749 specifications
- Will cut Hard, Medium and Soft Wire

1 WIRE SET consists of:

5 metres of 2mm diameter Stainless Steel Wire

2 Wall Brackets

2 End Stops

All Wall Fixings and Plugs Instruction Leaflet

WIRE SYSTEMS - sleek, simplistic - for today's modern

environment

229 APOLLO MOON

Stock Unit SET Projection 80mm

Available in Polished or Satin Brass or Polished or Satin Nickel

265 CYLINDER POINT


Stock Unit SET Projection 25mm

Available in Polished or Satin Brass or Polished or Satin Nickel

57 ATLANTIC BALL

Stock Unit SET Projection 80mm

Available in Polished or Satin Brass or Polished or Satin Nickel



225 SATIN GLASS SEMI CARET


Stock Unit SET Projection 80mm

Available in Polished or Satin Brass or Polished or Satin Nickel

224 SATIN GLASS TRIANGLE CLOUD

Stock Unit SET Projection 80mm

Available in Polished or Satin Brass or Polished or Satin Nickel



212 NEWTON BALL

Stock Unit SET Projection 80mm

Available in Polished Brass/Polished Nickel combination or

Polished Nickel/Polished Brass combination

213 ALEMBERT CURVE

Stock Unit SET Projection 80mm

Available in Polished Brass/Polished Nickel combination or

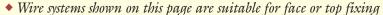
Satin Nickel/Satin Brass combination

43 MARATHON FIST

Stock Unit SET Projection 80mm

Available in Polished Brass/Satin Nickel combination or

Satin Nickel/Satin Brass combination



For details on TRADITIONAL Net Suspension systems - EXPANDING WIRE see page N18

